My Emory Orthopaedics Summer Internship Experience – 2019

Isabella Amador

INTRODUCTION

 Born in Caguas, Puerto Rico — Moved to Jacksonville, FL

 Graduated from University of South Florida – Tampa (Go Bulls)

Currently applying to medical school for Fall 2020

• Passions:

Travelling


Reading

Good food

Exercise

Movie buff

Family & Friends



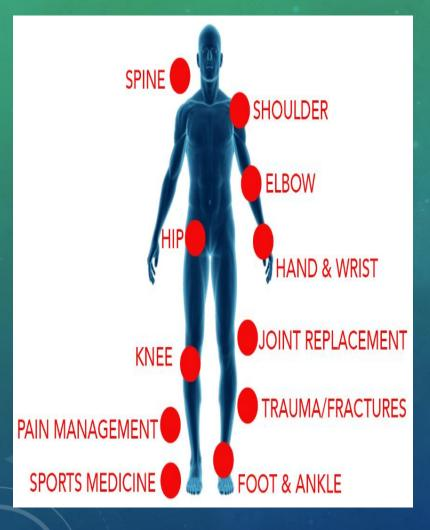
SO WHY ORTHO?

- Brother had spinal fusion surgery to correct 56° curvature of the spine
- 11 years old Determined I had scoliosis as well
- Monitored, braced and went through physical therapy





SUMMER PROGRAM EXPERIENCE & WHAT I LEARNED



When you tell a student to not break sterile field for the third time but you still want them to learn.



- Never knew that there were so many specialties
- You never have the same day twice
- Pursuing a career in Orthopedics is hard work
- Orthopedics is more than just performing surgeries
- Constantly learning and improving skills
- Sterile field struggle is real



INITIAL EXPOSURE TO ILIZAROV EXTERNAL FIXATOR





HISTORY








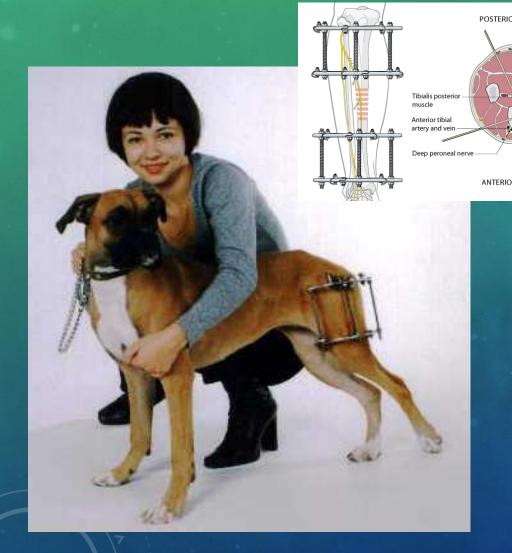
ACCIDENTAL DISCOVERY

- 1956 Dr. Ilizarov performs osteotomy to ankylosed knee with flexion deformity
- External fixator accidentally distracted
- Callus bone forms in distracted space

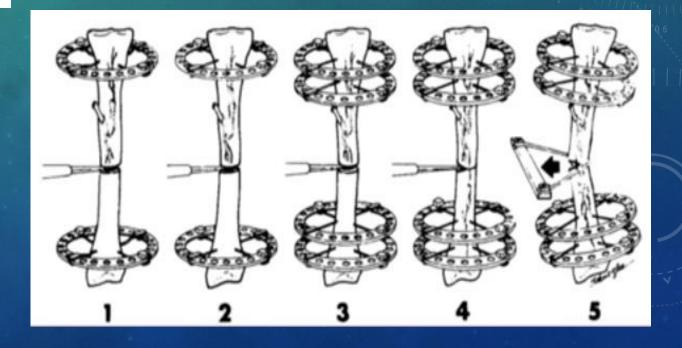




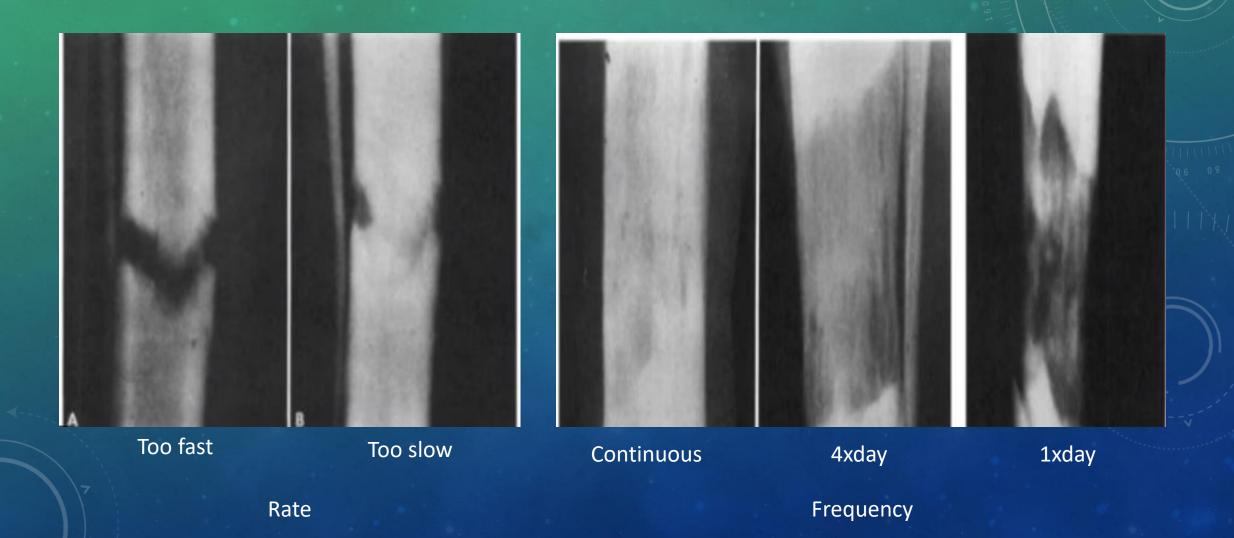
INITIAL EXPERIMENTATION & THEORY



- Ilizarov experimented on dogs to better understand "distraction osteogenesis"
- Manipulated the fixator construct to get best results




OPTIMAL RATE/FREQUENCY OF DISTRACTION



DISTRACTION OSTEOGENESIS -

Distraction osteogenesis:
A way to make a longer bone out of a shorter one

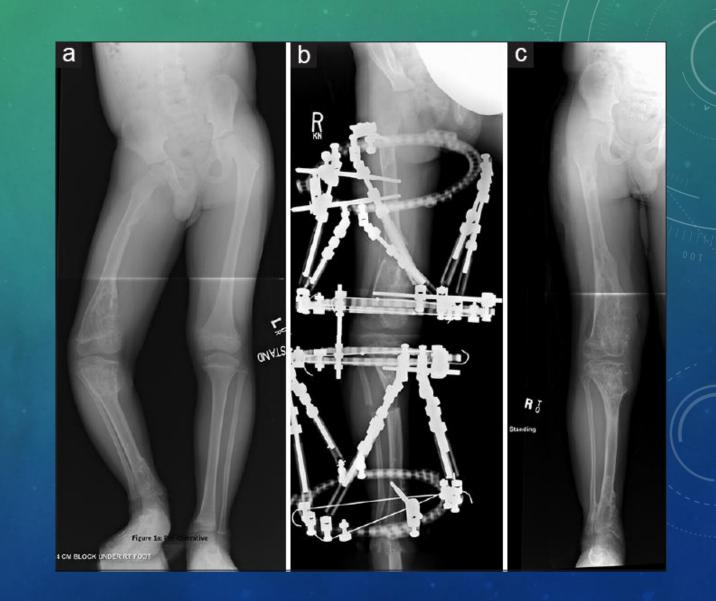
Ilizarov: "Law of tension stress"
- Regeneration of bone with fibrous type 1 collagen



Formation of bone parallel to distraction force

INDICATIONS

- Deformity correction
- Nonunion treatment
- Malunion
- Limb lengthening
- Joint contracture
- Severe soft-tissue compromise
- Mandibular distraction
- Cranial synostosis



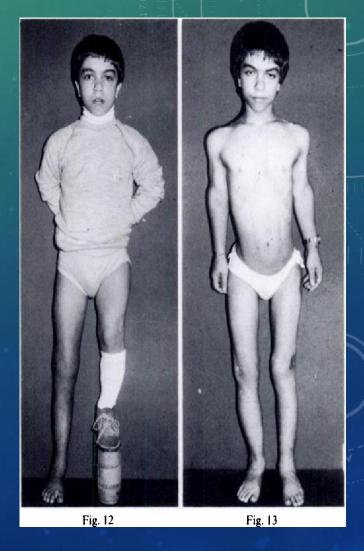
USAGE IN PEDIATRIC POPULATION FOR LIMB LENGTH DISCREPANCIES

Congenital conditions that can be treated:

- Proximal femoral focal deficiency
- Fibular hemimelia
- Developmental dysplasia
- Achondroplasia

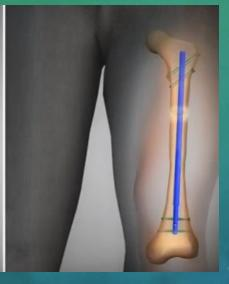


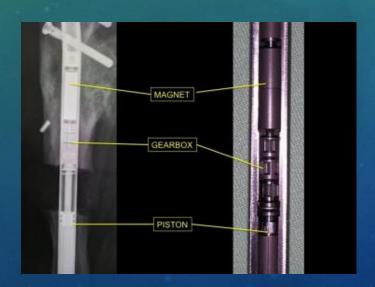




LIMB LENGTHENING TODAY









PRECICE Intramedullary Nail by NuVasive

- Utilizes an External Remote Controller to non-invasively lengthen the femur and tibia
- Eliminates external fixation

THANK YOU!

- Diane Payne, M.D., MPT
- J.L. Reed
- Scott Boden, M.D.
- Edward Jackson III, M.D.
- Michael Maceroli, M.D.
- Robert Bruce, M.D.
- Nicholas Fletcher, M.D.
- Nickolas Reimer, M.D.
- John Louis-Ugbo, M.D.

- Dheera Ananthakrishnan,
 M.D., M.S.E.
- Sameh A. Labib, M.D.
- John Xerogeanes, M.D.
- Clifton Meals, M.D.
- Keith Michael, M.D.
- Mara Schenker, M.D.

Anna Bridges
Sonya Seymour
Yolanda Wimberly, M.D.
Jackie Turner, M.D.

Matt Broggi, M.D. Katherine Anderson, PA Sandra Hobson, M.D. Gregory Kurkis, M.D. Adam Boissonneault, M.D. Matt Wham, M.D. Dale Segal, M.D. William Runge, M.D. Ryan Patton, M.D. Amalie Erwood, M.D. Helyn Grissom, M.D. Brianna Siracuse, M.D.