









Contact gown respirator

Face shield

Gloves

Gown

Remove any personal items and jewelry and put in secure location, not in pockets.



If you already have a mask on:









Sanitize hands.

Remov mask.

Store mask.

Sanitize hands.

Put on contact gown outside room.

Open-end **faces** your back.

Tie the back of the gown.

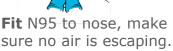


N95, Eye Protection











Remove gloves.



Sanitize hands.



Entry, Gloves

















N95, face shield, contact gown, gloves

Gown





Cross arms and **grip** gown on shoulders.

Pull and **break** gown in controlled fashion.



Roll the gown towards your hands.

Remove the gloves with the gown. **Dispose** of gloves and gown.



EXIT patient room



EXIT patient room

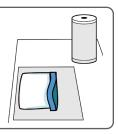
Eye Protection, Gloves







Remove eye wear and place on wipe.

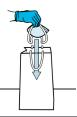


8

Pinch bottom strap and pull far over head. Do not let straps touch your face.



Pinch top strap and pull far over head. Do not let straps touch your face as you remove the N95.



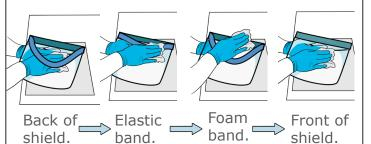
Store N95 in bag.





Put on mask.

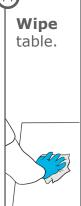
Wipe shield. **Sanitize** in the following order:





Place

shield in



Sanitize gloves.



Wash hands with soap and water or sanitize hands.







