







shield



Gloves

Launderable gown

Gown, Gloves

Batch work and plan ahead, having items available outside each patient room.



If you already have a mask on:



Sanitize

hands.



Remove

mask.





Store Sanitize mask. hands.

Put on gown outside room.

Open-end

faces your back.

Tie the back of the gown.






Put on N95, ensuring proper seal.

Ensure straps are not crossing.



Place hands over the front of the N95. **Breathe** an easy deep breath in and out.

If you **feel** air escape the edges, **refit** and **repeat**.





Face Shield, Entry



Sanitize gloves.

ENTER room

DO NOT enter the room if you do not achieve a proper respirator seal.

Do not touch face or re-adjust N95 or face shield inside room.













Next patient: COVID+


Gloves







Exit













Next patient: COVID+

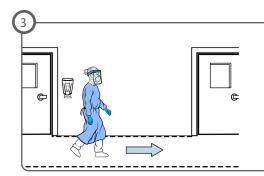
Gloves

After glove removal in the patient room, exit and...





Walking



Walk to next patient with confirmed COVID-19 (marked) while remaining in marked zone.



Do not touch your face, the walls, rails, or anybody else until reaching the next room.

Entry

















Next patient: NOT COVID+

Gown, Gloves



Reach back and release the neck portion.

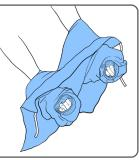




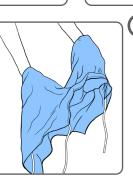
Pull the bare hand into the sleeve of the gown.

Using the hand in the sleeve, **remove** the other glove.





Remove
with gloves
into bin for
reuse without
touching
outside of
gown.





Exit













Next patient: **NOT** COVID+

Gloves, setup

After glove and gown removal in the patient room, exit and...







N95





Remove N95, lower strap and then upper. Store N95.







Face Shield









Wash hands with soap and water or sanitize hands.





