





Gown



Face shield





Inner gloves Outer gloves



**Batch work** and **plan ahead**, having items available outside each patient room.





Put on gown outside room.

Open-end faces your back.

Tie the back of the gown.







# Respirator

Put on N95, ensuring proper seal.

**Ensure** straps are not crossing.



Place hands over the front of the N95. **Breathe** an easy deep breath in and out.

If you **feel** air escape the edges, **refit** and **repeat**.









# Eyes + Entry















### N95 Respirator, face shield, gown, double gloves

# Next patient: COVID+


## **Patient Room**







## **Exit**













### N95 Respirator, face shield gown, double gloves

Next patient: COVID+

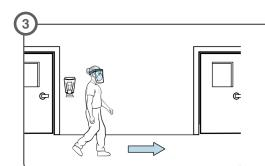
## **Gloves**

After outer glove removal in the patient room, exit and...





# Walking



Walk to next patient with confirmed COVID-19 (marked) while remaining in marked zone.



Do not touch your face, the walls, rails, or anybody else until reaching the next room.

# **Entry**

















### N95 respirator, face shield, gown, double gloves

## **Next patient: NOT COVID+**

### Gown
















### **Exit**













N95 respirator, face shield, gown, double gloves

Next patient: **NOT** COVID+

### Gloves, setup

After outer glove removal in the patient room, exit and...



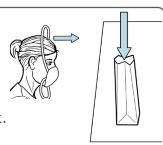


# Remove eye wear and place on wipe.

### **N95**



Remove
N95,
lower strap
and then
upper.
Store mask.





# Face Shield















Wash hands with soap and water or sanitize hands.





